

XFIT FLOOD LIGHT

DESCRIPTION

Compact 15W General-Purpose LED Flood Light | 120–277V Input | 3000–5000K | Bronze Housing | Multiple Mounting Options

APPLICATION

Building Mount or Ground Mount for outdoor illumination (landscapes, display signage, loading docks, building façades, pathways, parking areas, and other general site lighting requirements)





PRODUCT FEATURES

- Uniform, wide flood design (NEMA 7h × 7w distribution pattern)
- Heavy-duty, die cast aluminum housing featuring built-in glare visor and tempered glass lens
- Powered by Keystone 0–10V dimming LED drivers
- Keystone Color Select Technology: Adjustable CCT (3000K, 4000K, or 5000K)
- Built-in dusk-to-dawn photocell behind translucent 3/4" threaded plug with anti-yellowing agent
- Heavy-duty 1/2" knuckle mount with 90° adjustment and yoke mount options included
- Ambient operating temperature: -20°C/-4°F to 45°C/113°F
- UL listed for wet locations, IP65
- 0–10V dimming, 10% min
- Power Factor: >0.95
- THD: <20%
- LED chip lifetime: L70 >100,000 hrs @ 25°C/77°F ambient fixture temp
- Meets FCC Part 15, Part B, Class A standards for conducted and radiated emissions

ELECTRICAL SPECIFICATIONS

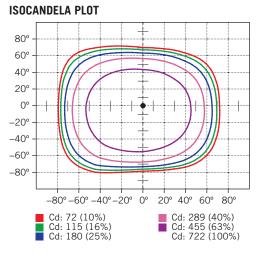
Catalog Number	Wattage	Lumens	Dimming	CCT*	Efficacy	CRI	Housing Color	Mounting	Input Voltage	Rated Life	Legacy Equivalent
		1920 lm		3000K	128 lm/W			Universal:			
KT-FLED15-R1A-UNV-8CSB-VDIM	15W	2175 lm 0–10V 2100 lm	4000K	145 lm/W	>80	Bronze	1/2" Knuckle or yoke	120-277V	50,000 hrs	70W MH	
			5000K	140 lm/W							

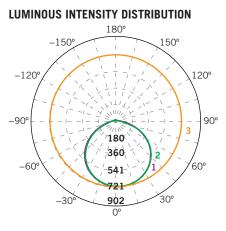
* Color Uniformity: CCT (Correlated Color Temperature) range as per guidelines outlined in ANSI C78.377-2017



XFTT FLOOD LIGHT

PHOTOMETRIC SPECIFICATIONS





Average diffuse angle (50%): **114.0° 1 Violet** CO-C180 **2 Green** C90-C270 **3 Orange** G6 Unit: cd

FLUX DISTRIBUTION

Zone	Lumens	% Luminaire		
Forward Light	1,093 lm	53.7%		
0°-30°	287 lm	14.1%		
30°-60°	585 lm	28.7%		
60°-80°	214 lm	10.5%		
80°-90°	7 Im	0.4%		
Back Light	925 lm	45.5%		
0°-30°	277 lm	13.6%		
30°-60°	513 lm	25.2%		
60°-80°	134 lm	6.6%		
80°-90°	2 Im	0.1%		
Up Light	Up Light 16 lm 0.8%			
90°-100°	1 Im	0.0%		
100°-180°	15 lm	0.7%		
BUG* Rating				

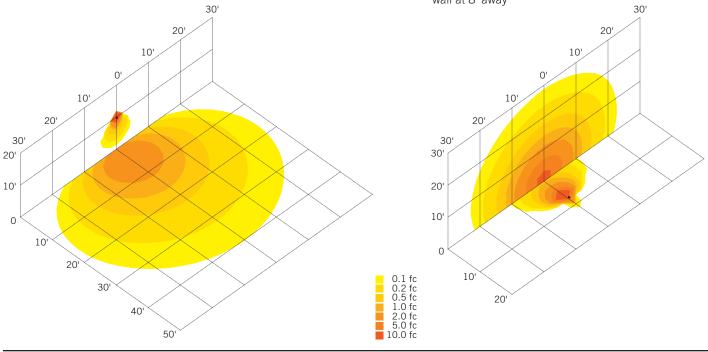
DUG" Rating				
Asymmetrical Luminare Types				
Type I, II, III, IV B1 U2 G1				
Quadrilateral Symmetrical Luminare Types				
Type V, Area Light B1 U2 G0				

* Backlight, Uplight, Glare

LIGHT DISTRIBUTION PATTERNS (Isometric view from above) Building exterior mounted at 10',

30° below horizontal

Ground mounted at 6" above ground, 10° above horizontal, shining towards building exterior wall at 8' away

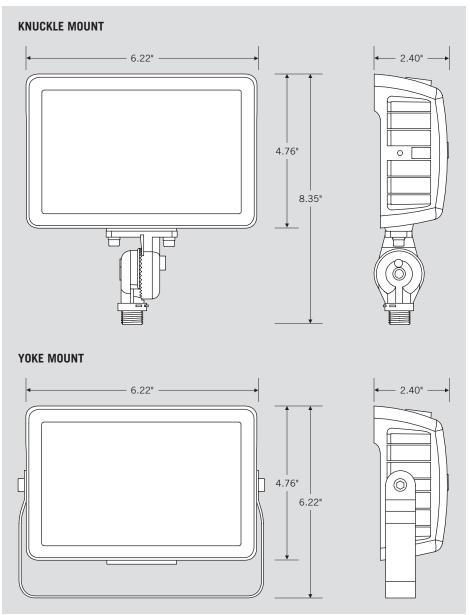


Keystone Technologies • Philadelphia PA • Phone (800) 464-2680 • www.keystonetech.com Specifications subject to change. Last revised on 07.16.20



XFTT FLOOD LIGHT

PHYSICAL SPECIFICATIONS





GENERAL SETUP INSTRUCTIONS

GENERAL WIRING DIAGRAM



Caution: Before installing, make certain that AC power to the fixture is off.

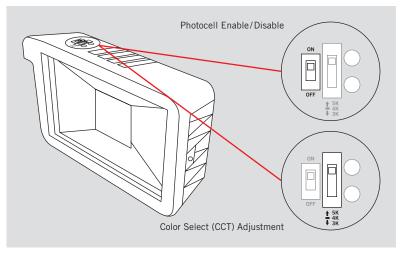
Caution: The electrical rating of this product is 120–277V. Installer must confirm that there is 120–277V at the fixture before installation.

PHOTOCELL ENABLE/DISABLE

This fixture is equipped with a dusk-to-dawn photocell behind the translucent knock-out (KO) cover. Adjust the dip switch to enable (ON) or disable (OFF) the photocell function (see illustrations to the right). Fixture comes preset with photocell enabled unless otherwise noted.

COLOR SELECT (CCT) ADJUSTMENT

This fixture is equipped with Color Select technology. There is an adjustable dip switch behind the translucent knock-out (KO) cover to change CCT between 5000K, 4000K, and 3000K (see illustrations to the right). Fixture comes preset at 5000K unless otherwise noted.



XFTT FLOOD LIGHT

ACCESSORIES (SOLD SEPARATELY)

Catalog Number	Description
KT-FLED-SM-1-KIT	Flood Light Wall Mount Kit
KT-FLED-RC-4-W	4" Round Flood Light Junction Box Cover, White
KT-FLED-RC-4	4" Round Flood Light Junction Box Cover, Bronze





ORDERING INFORMATION

CATALOG NUMBER	PACK QTY.	EASY CODE	UPC
KT-FLED15-R1A-UNV-8CSB-VDIM	1	KHS-31	843654128948

CATALOG NUMBER BREAKDOWN

ED15-R1A-UNV-8CSB-VDIM

- **1** Keystone Technologies
- 2 Fixture Type
- 3 LED Lamp
- 4 Max Wattage
- 5 Shape
- 6 Style
- 7 Distribution
- 8 Mounting
- 9 CRI
- 10 Color
- 11 Color Select Designation
- 12 Dimming
- 13 Housing Color
- 14 Sensor Options

2 Fixture Type

F	Flood
WP	Wallpack

7	Distribution		
	Α	Wide (7×7)	

10 Color

40

50

CS

12 Dimming

VDIM

~	
В	Narrow
С	TBD Very Narrow

4000K

5000K

Color Select

0-10V

SF

Slip Fitter KNL 1/2" Knuckle

5 Shape

R

С

UNV

8 Mounting

13 6 Style

1	Non-Cutoff
2	Full-Cutoff

9 CRI

8	>80
9	>90

11 Color Select Designation

Rectangular

Circular

Universal

А	3500K, 4000K, 5000K
В	3000K, 4000K, 5000K
С	3000K, 3500K, 4000K, 5000K
D	TBD

13 Housing Color

	-
	Bronze
В	Black
W	White

14 Sensor Options

/XXX	No option
/PIR	Occupancy sensor included

Powerful, efficient LED lighting with incredible versatility.









XFIT | FLOOD LIGHT FIXTURES

COLOR SELECT TECHNOLOGY

ADJUSTABLE: 3000K - 4000K - 5000K

BUILT-IN DUSK TO DAWN PHOTOCELL

OPERATES ONLY WHEN DARKNESS IS DETECTED FOR INCREASED CONTROL AND ENERGY EFFICIENCY


BUILT-IN 120-277V KEYSTONE LED DRIVER

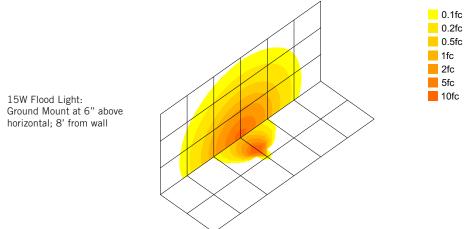
PROVIDES 0-10V DIMMING & AMPLE SURGE PROTECTION FOR INCREASED VERSATILITY AND RELIABILITY

CONSOLIDATE SKUS WITH INTERCHANGEABLE MOUNTING OPTIONS INCLUDED

YOKE & KNUCKLE MOUNT INCLUDED FOR 15W, 35W, & 60W; SLIPFITTER & TRUNNION MOUNT INCLUDED FOR 75W & 100W ENSURES UNIVERSAL FIT

XFIT FLOOD LIGHT FIXTURES







IP65 rating

FEATURES AND BENEFITS

included mounting hardware

mounting brackets

• Protected from the elements



YOKE MOUNT, SHOWN IN BRONZE

SHOWN IN WHITE

- Available in two housing options: Bronze & White. White available in 15W, 35W & 60W





- Adds energy savings with 0-10V dimming
- Ensures proper heat sinking with sturdy and aesthetic design
- Designed with two dip switches (for photocell a translucent plug





PROTECTIVE TRANSLUCENT PLUG PROVIDES EASY ACCESS TO PHOTOCELL AND COLOR TEMPERATURE DIP SWITCHES