

10W

Installation Manual

SOLTECH Designs and Manufactures Advanced, Solar-Powered LED Technology.



01 Introduction

Thank you for purchasing SOLPAD Urban Lighting Products.

Please read these instructions before installation to ensure optimum results and longevity of your lights. The solar panel should be charged in full sunlight for 8 to 9 hours before initial first use to provide optimum results. 2. Please note the lighting time depends on sunshine duration

Features

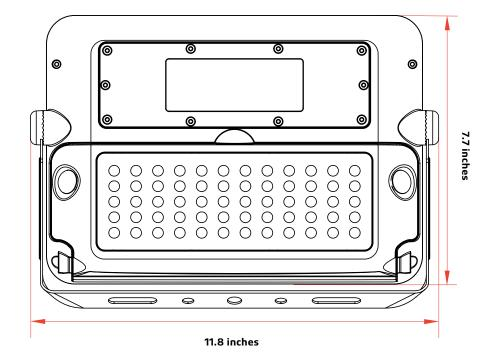
- Solar panel bracket is 360° adjustable and the light module is 135° adjustable. The Adjustable solar panel angle enables maximizing sunlight collected and allows snow to slide off.
- · Large battery capacity of 7200mAh enables long run times.
- · Wall-mounting and post-mounting accessories available
- The latest advanced Li-ion battery lasts 2000+ charging cycles
- · 3 operating modes that are programmable via remote control or controls on the fixture
- IP65 rated protection from water, dirt, and dust.
- The easiest way to bring lighting to any outdoor application
- \cdot Photo and motion sensors, wide angle 180° detection, high sensitivity
- Wall-mounting and post-mounting accessories available

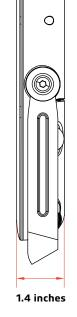
Notice & Warning

- 1. The SOLPAD will provide optimal usage where there is enough sunshine.
- and weather.
- 3. The lamp will light up automatically at dusk.
- 4. Built-in intelligent IC is with over-charge, over-discharge and over-voltage protection.
- 5. The lamp is equipped with an internal battery pack, which is replaceable. If needed, please contact for correct new battery pack.
- 6. If the battery is taken out and put back in or replaced with new batteries, please allow the solar panel to receive maximum sunshine to activate the lamp.
- 7. Non-professionsals please do not disassemble the lamp.
- 8. Please do not dispose the battery with household garbage to avoid explosion.

Please Note

During continuous rainy or cloudy days, run time may be reduced as the battery will not be fully charged.





02 **Specification**

Specifications	SOLPAD 10W
LED Nominal Power	10W
Solar Panel	Mono-Crystalline 5.5V 6W
Lithium Ion Battery	27WH 3.7V 7.2AH
сст	4,000K & 5,000K
Lumen Output@4000K	1,000
CRI	> 70
Product Size	11.8 X 7.7 X 1.4 Inches
Beam Angle	90°
Light Panel & Braket	Light Panel: 135° Adjustable Braket: 360° Adjustable
Waterproof Rate	IP65
Casting	PC & Aluminum
Efficiency@4000K	100 lm/W
* Charging Time	7hrs (1000W/m²)
Run Time (@Full Power)	2–3 Days
Operation Mode	3 Operating Modes
PIR Sensor Angle / Distance	180° / 16–26 ft
* Operating Temperature	-5 °F to 113 °F
* Charging Temperature	32 °F to 149°F

^{*} The temperature can impact the battery's charging and normal operation.

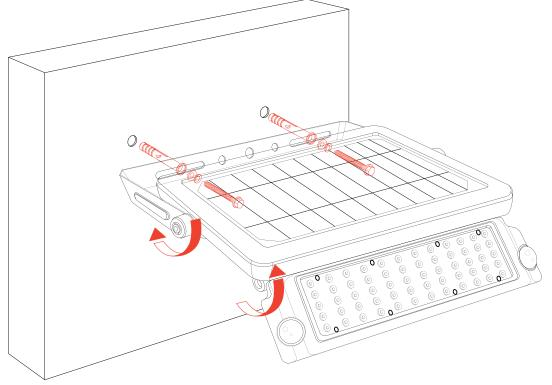
SOLPAD 10W

03 02

^{*} The solar charge time data is base on 77 degree F ambient temperature with the panel pointed directly at the solar radiation. The standard radiation value is 1000W/m².

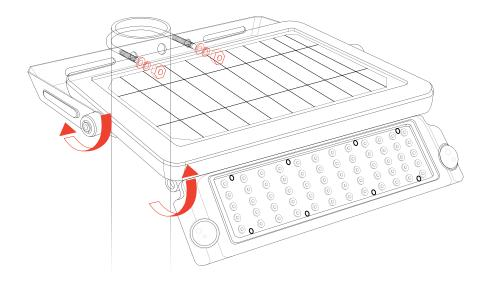
03 Installation

WALL MOUNT



- 1. Use the Allen Wrench to loosen the bracket. Adjust it to the appropriate angle and tighten screws.
- 2. Use the Allen Wrench to loosen the light module. Pull it out and adjust it to your desired lighting angle, then tighten screws.
- 3. Mount the light onto the wall.

LAMP-POST MOUNT

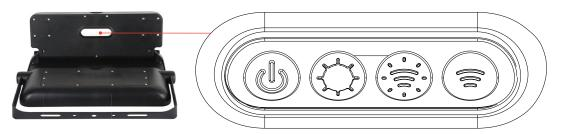


Works With Round & Square Poles

- 1. Round Pole Mount
 Diameter of 1.6–2.4 inches
- 2. Square Pole Mount Side length of 1.2 –1.6 inches

04 05

04 Remote Control




Please press any button to specific operating mode, 6 hours of sunlight can provide opreation for 3–4 nights.





2. Constant Lighting Mode

Automatically turns on at dusk and remains at 20% brightness






3. Full Bright & Dim

Automatically turns on to full brightness (1000 lm) when motion is detected within a range of ≤26 ft and then reduces to 3% brightness in 20 seconds of no motion.

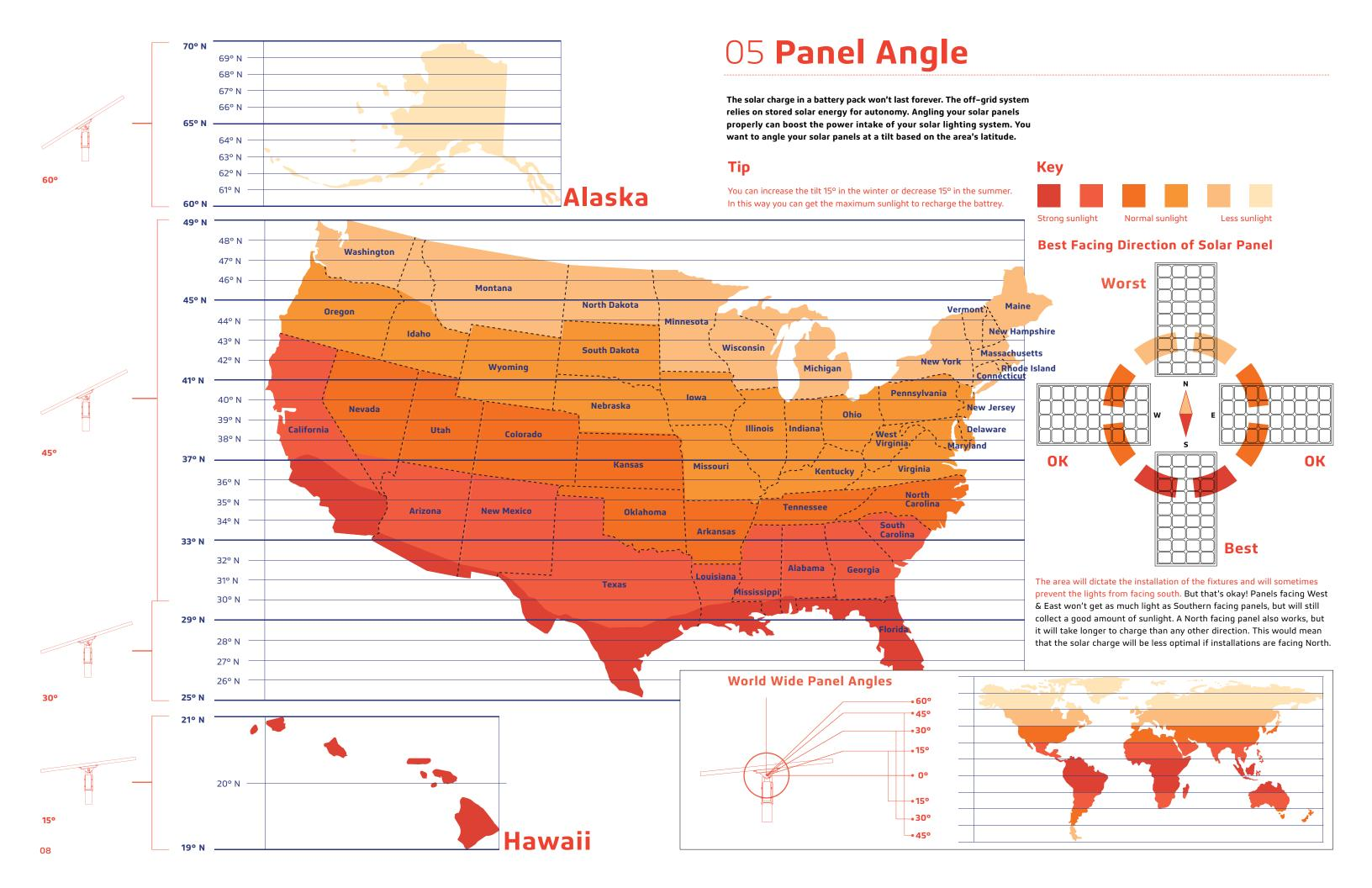


4.Full Bright & Off

Automatically turns on to full brightness (1000 lm) when motion is detection within a range of ≤26 ft and then turns off after 30 seconds of no motion.

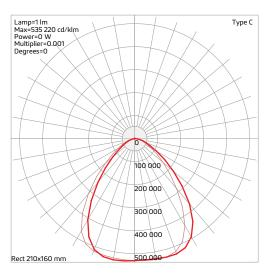


06 07



06 Luminous Distribution

SOLPAD 10W



07 Warranty

SOLPAD is covered by a 3 year limited warranty. SOLTECH urban light warrants to the original purchaser that this product is free from defects in materials and workmanship for the period of 3 years from date of purchase. To obtain warranty service please contact your local distributor or sales rep for further instruction.

SOLTECH Designs and Manufactures Advanced, Solar-Powered LED Technology.



1460 Park Avenue. Emeryville, CA 94608 USA

www.soltechlighting.com