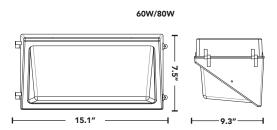
RemPhosBASE

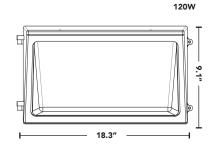


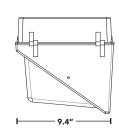
-> Easily adjust the color temperature via

a switch on the unit.

- -> Powder coated aluminum housing makes the unit suitable for wet locations.
- -> Borosilicate glass lens is durable while also keeping the unit cool.
- -> Aluminum LED board is highly conductive and waterproof.
- -> Built-in photocell.
- -> Includes level indicator to ensure proper alignment when installed.





















50 000hrs
50,000hrs
PATED LIEF

PART #	REPLACES	WATTAGE	LUMENS	FLEXCOLOR
RP-B-WPT-78L-FC	175W HID	60W	7800	3000K/ 4000K /5000K/5700K
RP-B-WPT-100L-FC	250W HID	80W	10400	3000K/ 4000K /5000K/5700K
RP-B-WPT-150L-FC	400W HID	120W	15600	3000K/ 4000K /5000K/5700K

