

PROJECT

TYPE

DATE

ITEM NO.

NOTE

ARCHITECTURAL LED CIRCLE LIGHT-DIRECT

LIR Series LED Circle Luminaire

DESCRIPTION

The LIR Series makes it an ideal choice for size-restricted architectural applications. Constructed with an extruded aluminum body, circles are available in nominal diameters of 24", 36", 48", this is minimalist halo hanging fixture.

APPLICATION

A versatile solution for general purpose applications. Ideal for parking garages, corridors, hallways, stairwells, offices, closets, storage rooms, meeting room, show room and spaces that demand energy demand reduction and high-quality light.





Emergency Back-up (>90 minutes)

EM-15W - 15W emergency backup (Integrated)

Quick Ship Product



SPECIFICATION FEATURES

Benefits

- Lower installation costs and maintenance costs
- Lower energy costs
- High quality light for a more productive space
- Minimalist

Construction

Housing constructed of extruded aluminum. Polycarbonate diffuser lens provides even and consistent light while eliminating pixelation and glare, UGR<26, suspensiion mount.

Outer surface treated with durable powder coating to provide resistance to corrosion, rust, weathering, and UV degradation.

Electrical

Luminaire utilizes long life, high efficacy LEDs and a highly efficient, reliable LED driver. 120-277V input voltage for increased versatility. 0-10V continuous dimming comes standard. Ideal when used in conjunction with controls and sensors. Comes equipped with a quick disconnect for compliance with US code.

Optics

The LED light engine and integrated optics deliver enhanced light quality and distribution. The direct light beam angle is 110°.

Certifications / Regulatory

UL Class 2 and Class P LED driver: SCP, OTP, OVP protection, FCC Part 15 Class B

Warranty

5-year limited warranty. See complete warranty terms for details.

ORDERING INFORMATION

Sample Number: LIR-24(75/60/45)/8A-WH

LIR	24	8	А	(Blank)	WH
Series	Form Factor	CRI	ССТ	Input Voltage	Housing Finish
LIR- Architectural	24 - 24"	8 - 80+ CRI	A - Adjustable CCT	(Blank) - 120-277V	WH - White
LED Circle	36 - 36"		(5000/4000/3000K)		BK - Black
	48 - 48"				

Options

Mounting Kit

Suspension Mount

LIR-ACC-6 - Aircraft cable 6ft

LIR-SCA-L-(WH/BK) - Canopy for Aircraft cable, large

Pendant Mount

LIR-STEM - Stem (OD 10mm, Internal thread M8)

LIR-STEM-ADAPTER - Stem adapter

LIR-SCA-S-3-(WH/BK) - Canopy for pendant for LIR-24

LIR-SCA-S-4-(WH/BK) - Canopy for pendant mout for LIR-36 or LIR-48



LIR Series **PERFORMANCE**

SUMMARY

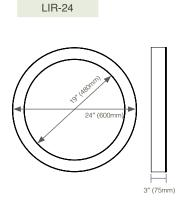
ENERGY PERFORMANCE DATA

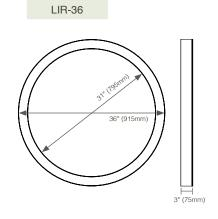
Input Voltage	120-277V		
Input Power	See energy data for details		
Efficiency	115 LPW		
Color Temp.	5000/4000/3000K Selectable		
CRI	>80		
Power Factor	>0.90		
Dimmable	Full Range 0-10V dimming standard		
Dimming Range	10-100%		
Operating Temp.	-4°F to 104°F (-20°C to 40°C)		
Rated Life	50,000 hours		

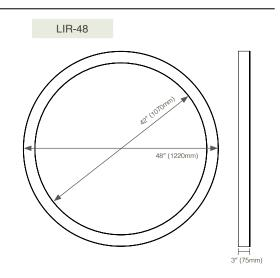
Form Facto	r Part No.	Rated Wattage(W)	Delivered Lumen(lm)	Efficacy (lm/W)
24"	LIR-24(75/60/45)/8A	75/60/45	8625/6900/5175	115
36"	LIR-36(120/96/72)/8A	120/96/72	13800/11040/8280	115
48"	LIR-48(150/120/90)/8A	150/120/90	17250/13800/10350	115

PHYSICAL PARAMETERS

DIMENSION







ACCESSORIES LIR Series

OPTION ACCESSORIES

1: Aircraft suspension mount

LIR-ACC-6 - Aircraft cable 6ft, 4pc per fixture LIR-SCA-L-(WH/BK) - Canopy for Aircraft cable, large



LIR-ACC-6*4





2: Stem pendant mount

LIR-STEM - Stem (OD 10mm, Internal thread M8)
LIR-STEM-ADAPTER - Stem adapter, 4pcs per fixture

LIR-SCA-S-3-(WH/BK) - Canopy for stem pendant mout for LIR-24

LIR-SCA-S-4-(WH/BK) - Canopy for stem pendant mout for LIR-36 or LIR-48





LIR-SCA-S-3-(WH/BK) for LIR-24 and LIR-36 LIR-SCA-S-4-(WH/BK) for LIR-48 $\,$