

















10 YEAR

PROJECT NAME:	CAT. #:
NOTES:	FIXTURE SCHEDULE:

# **LED High Bay Linear**

HL Series Gen 3





### **Description:**

The HL3 LED Highbay Linear Series Gen 3 offers industry leading efficacy (150lm/W), customizability with CCT select switch (4000K & 5000K) and scalability with a Wattage select model, for high ceiling applications such as warehouses, distribution centers, manufacturing facilities and big box retailers. This premium compact highbay covers a wide range of applications with 11,000 lumens at just 1.5 ft length, all the way up to 40,000 lumens at 4 ft length. The product comes integrated with a sensor port for easy in-field plug and play sensor installation, compatible with Maxlite c-Max system (DLC NLC qualified), making it attractive for large utility rebates.

#### **Features:**

- V-hook and 40" knotted chain included in standard model
- On EM mode, the 1.5ft fixture output is a minimum of 2150lm and the 2ft/4ft fixture output is a minimum of 2285lm for 90 minutes, when fully charged
- Field Wattage and CCT Selectable available on 105W
- CCT Selectable available on all wattages. Fixtures are set to 5000K as a default factory setting
- UL Listed for damp settings

#### **Controls Ready:**

MaxLite's new Controls Ready (CR) fixtures allows for quick and easy in-field installation (plug and play) of controls. Simply purchase any CR fixture and the required Controls Node and you're all set! See the accessory table for all controls options available for this fixture.

## **Ordering Information**

FAMILY	-	WATTAGE SELECTABLE	VOLTAGE	LENS	-	сст	CONTROLS READY	BBU
HL3		<b>105W=</b> 78W/ 92W/ 105W	<b>U=</b> 120-277V	F= Frosted		CS= Color Selectable 4000K/5000K	CR= Controls Ready	[BLANK]= None EM= Emergency Back Up
		WATTAGE				,	,	
		<b>078=</b> 78W						
		<b>115=</b> 115W						
		<b>135=</b> 135W						
		<b>155=</b> 155W						
		<b>230=</b> 230W						
		<b>270=</b> 270W						

#### Stocked Items

Stocked Items				
ORDER CODE	MODEL NUMBER	DLC PRODUCT ID	PRIMARY USE DESIGNATION	CLASSIFICATION
108430	HL3-078UF-CSCR	S-1WEYOB	High-Bay Luminaires for Commercial and Industrial Buildings	Premium
108431	HL3-105WUF-CSCR	S-103HUD	High-Bay Luminaires for Commercial and Industrial Buildings	Premium
108432	HL3-115UF-CSCR	S-3704JU	High-Bay Luminaires for Commercial and Industrial Buildings	Premium
108433	HL3-135UF-CSCR	S-S10ZA9	High-Bay Luminaires for Commercial and Industrial Buildings	Premium
108434	HL3-155UF-CSCR	S-09ZIOX	High-Bay Luminaires for Commercial and Industrial Buildings	Premium
108442	HL3-230UF-CSCR	S-4DX093	High-Bay Luminaires for Commercial and Industrial Buildings	Premium
108443	HL3-270UF-CSCR	S-KW9IOQ	High-Bay Luminaires for Commercial and Industrial Buildings	Premium



10-year standard warranty with labor allowance (further details available at www.maxlite.com/warranties)

Warranty Limitations: Product must be rated for application per the Product Data Sheet (PDS); operated ≤16 hrs; in ambient temperatures -4°F to 77°F. If ambient temperatures fall outside the -4°F to 77°F range, product is warrantied for 5 years according to the operating temperature range specified on the PDS. Up to \$25/unit; registration required. Additional coverage may be available for purchase; contact MaxLite. Excludes EM/MS versions; component warranty applies.





















# **LED High Bay Linear**

### HL Series Gen 3

#### **Accessories** (SOLD SEPARATELY)

ORDER CODE	MODEL NUMBER	DESCRIPTION	IMAGE		
108810	HL3-PMKIT1 *	PIPE MOUNT KIT FOR 1.5FT HL3 78W, 105W, 115W (0.89" hole diameter)			
108811	HL3-PMKIT2 *	PIPE MOUNT KIT FOR 2FT/4FT HL3 135W, 155W, 230W, 270W (0.89" hole diameter)	ii.		
108812	HL3-SMKIT	SURFACE MOUNT KIT FOR HL3			
108814	HL3-WGW1**	WIREGUARD FOR 1.5FT HL3 78W, 105W, 115W	•		
108815	HL3-WGW2**	WIREGUARD FOR 2FT HL3 135W			
108816	HL3-WGW3**	WIREGUARD FOR 2FT HL3 155W			
108829	HL3-WGW4**	WIREGUARD FOR 4FT HL3 230W, 270W			
74138	MLCHKLSU15	Y CABLE WITH GRIPPER CINCH AND TOGGLES 15'	9		
c-Max Basic					
105567	CN-REMOTE	Control Node Remote Control			
105565	CN-RDMSW	Control Node Round, PIR Motion Sensor/Photocell, White, IP66			
		c-Max Network			
108392	WNS5-W	Network Controls (Bluetooth) 5 Button Wall Switch White			
105905	NN-RDMSW	Network Node Round, PIR Motion Sensor, Daylight Harvesting, White, IP66			
106391	NN-RDW	Network Node Round, White, IP66			
106318	NPP-300W	120-277V Network Power Pack 300W Max			

<sup>\*</sup>HL3-PMKITx is not compatible with EM

#### **Control Features**

CONTROL OPTION	TECHNOLOGY	DIMMING	DAYLIGHT HARVESTING	REMOTE CONTROL	SPEC SHEET LINK
CN-RDMSW	PIR motion sensing, Photoelectric	Bi-Level	Continuous Adjustment Mode (CAM)	CN-REMOTE	
NN-RDMSW	PIR motion sensing. Photoelectric & Bluetooth networking	Bi-Level	Continuous Adjustment Mode (CAM)	c-Max App (iPhone or Android)	
NN-RDW	Bluetooth networking	N/A	N/A	c-Max App (iPhone or Android)	

Fax: 973-244-7333 E-mail: info@maxlite.com PLM# 619-1 Rev: 10/13/2022 Phone: 1-800-555-5629 Web: www.maxlite.com

<sup>\*\*</sup>Wireguards and NN-RDxxx sensors can't be installed together.





















# **LED High Bay Linear**

### HL Series Gen 3

Specifications	HL3-078	HL3-105W			HL3-115	
Length	1.5ft	1.5ft			1.5ft	
Nominal Wattage (W)	78	78*	92	105	115	
Lumens Delivered (lm)	11,700, 11,778**	11700, 11,778**	13,800, 13,892	15,750, 15,855	17,250, 17,365**	
Nominal Efficacy ( lm/W)				150		
ССТ			400	0K, 5000K**		
CRI				≥80		
L70 Lifetime (Hours)		100,000 hrs				
Dimming	10-100%					
Input Voltage	120-277V					
Power Factor	≥0.9					
Surge Protection	2.5KV					
Diffuser	Polycarbonate					
Humidity	10% to 80% RH Non-Condensing					
Operating Temperature	-4°F to 122°F (-20°C to 50°C), except EM models For EM model: '-4°F to 104°F (-20°C to 40°C)					
Qualifications	DLC Premium Listed, UL Listed, RoHS					
Warranty	10 years					

<sup>\*</sup>Factory default wattage/CCT is 78W/5000K.

<sup>\*\*</sup>Factory default CCT is 5000K

Specifications	HL3-135	HL3-155				
Length	2ft	2ft				
Nominal Wattage (W)	135	155				
Lumens Delivered (lm)	20,250, 20,385**	23,250, 23,405**				
Nominal Efficacy (Im/W)	15	50				
ССТ	4000K,	5000K**				
CRI	≥8	30				
L70 Lifetime (Hours)	100,000 hrs					
Dimming	10-100%					
Input Voltage	120-2	120-277V				
Power Factor	≥0.9					
Surge Protection	2.5KV					
Diffuser	Polycarbonate					
Humidity	10% to 80% RH Non-Condensing					
Operating Temperature	-4°F to 122°F (-20°C to 50°C), except EM models For EM model: '-4°F to 104°F (-20°C to 40°C)					
Qualifications	DLC Premium Listed, UL Listed, RoHS					
Warranty	10 years					

<sup>\*\*</sup>Factory default CCT is 5000K

Phone: 1-800-555-5629 E-mail: info@maxlite.com PLM# 619-1 Rev: 10/13/2022 Web: www.maxlite.com





















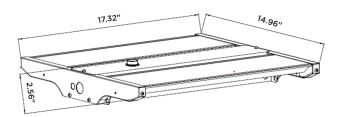
# **LED High Bay Linear**

## HL Series Gen 3

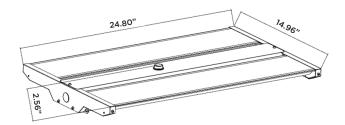
Specifications	HL3-230	HL3-270			
Length	4ft	4ft			
Nominal Wattage (W)	230	270			
Lumens Delivered (lm)	34,500, 34,730**	40,500, 40,770**			
Nominal Efficacy ( lm/W)	15	0			
ССТ	4000K, 5	5000K**			
CRI	≥8	0			
L70 Lifetime (Hours)	100,000 hrs				
Dimming	10-100%				
Input Voltage	120-277V				
Power Factor	≥0.9				
Surge Protection	2.5KV				
Diffuser	Polycarbonate				
Humidity	10% to 80% RH Non-Condensing				
Operating Temperature	-4°F to 122°F (-20°C to 50°C)				
Qualifications	DLC Premium Listed, UL Listed, RoHS				
Warranty	10 years				

<sup>\*\*</sup>Factory default CCT is 5000K

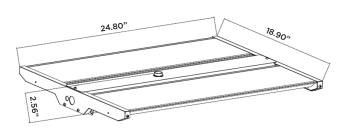
### **Dimensions**



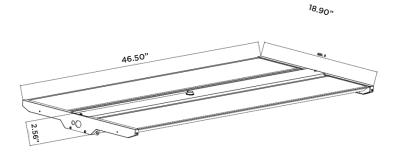
1.5FT - 78W/105W/115W



2FT - 135W



2FT - 155W



4FT - 230W/270W

Phone: 1-800-555-5629 Fax: 973-244-7333 E-mail: info@maxlite.com Rev: 10/13/2022