

CATALOG	COMMENTS
PROJECT	
PREPARED BY	
DATE	

#### **APPLICATIONS**

SOLTECH's BROADWAY Solar Billboard lights have an all-in-one design and come complete with a self-contained solar power assembly, sized to run the specified solar fixture wattage. Billboards, entrance signs, building name signs and other similar items, oftentimes, are placed in locations with little or no access to the electrical grid.

#### **DESCRIPTION**

SOLTECH's solar billboard lighting systems provide lighting for large and small billboards without the need for standard utility power. Billboards, entrance signs, building name signs and other similar items, oftentimes, are placed in locations with little or no access to the electrical grid. Connecting them to the grid involves investments of time and money, such as cabling, trenching, and permitting. SOLTECH'S BROADWAY provides cost savings by eliminating the need to trench standard electric wires for installation and providing no electric bill for the life of the system.

#### **CERTIFICATION DATA**













#### **ORDERING INFORMATION**

SERIES	WATTAGE	COLOR TEMPERATURE	MOUNTING OPTIONS	SIZE
STL-TRI=BROADWAY	<b>10</b> =10W 1000 Lumens <b>20</b> =20W 2000 Lumens	<b>4</b> =4000К <b>5</b> =5000К	<b>WM</b> =WALL MOUNT <b>LAB</b> =LONG ARM MOUNT	24=24 INCHES (only for BROADWAY 10W) 48=48 INCHES (only for BROADWAY 20W)
			-	-

#### **SPECIFICATION FEATURES**



#### Generates More Solar Energy

- Crystalline Solar Panel with 45 degree tilted angle design. Harvest double the energy compared to horizontal panels
- Built-in tempered glass solar panel, designed to offer self-cleaning operation between rainy and sunny days



#### Longer Life

- LED life 50000 hours
- Easy to change modular battery pack for further lifespan extension
- OSRAM LED chips for commercial-grade performance



#### **Dual-purpose Mounting Design**

 Attached brackets design for thick boards installation and extended arms for thin boards mounting



#### Integrated design

- Integrated solar panel and all-in-one design
- · Aircraft grade aluminum
- Integrated smart controller provides a real dusk to dawn illuminating profile all night long with first 4 hours 100% brightness, 25% brightness till dawn



CATALOG	COMMENTS
PROJECT	
PREPARED BY	
DATE	

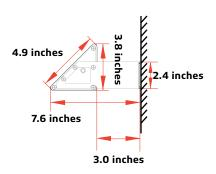
	®
3!	SOLTECH
	Smart Solar Lighting
RO	<b>ADWAY</b> 10\\\/ 20\\\/

CATALOG	COMMENTS
PROJECT	
PREPARED BY	
DATE	

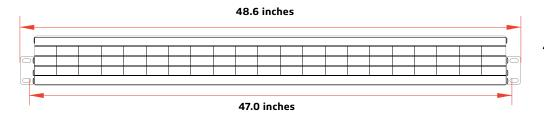
## PRODUCT SIZE

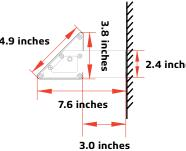
## **BROADWAY 10W**





### **BROADWAY 20W**





## SPECIFICATIONS

SPECIFICATIONS		
LED Nominal Power	10W	20W
Solar Panel	5.5V 8W Polycrystalline	5.5V 17W Polycrystalline
Lithium Ion Battery	65WH 3.7V 17.6AH	130WH 3.7V 35.2AH
сст	4,000K, 5,000K	4,000K, 5,000K
Lumen Output@5000K	1,000	2,000
CRI	> 70	> 70
LED Chip	OSRAM	OSRAM
Beam Angle	120°	120°
Waterproof Rate	IP65	IP65
Casting	PC & Aluminum	PC & Aluminum
Efficiency@5000K	100 lm/W	100 lm/W
* Charging Time	8-10 Hours (1000W/m²)	8–10 Hours (1000W/m²)
Run Time (@Full Power)	2–3 Days	2–3 Days
Operation Mode	First 4 hours 100% brightness, 25% brightness till dawn	First 4 hours 100% brightness, 25% brightness till dawn
*Operating Temperature	-20°C/-4°F to 149°F	-20°C/-4°F to 149°F
* Charging Temperature	0°C/32°F to 113°F	0°C/32°F to 113°F

<sup>\*</sup> The temperature can impact the battery's charging and normal operation.

02 03

<sup>\*</sup> The solar charge time data is base on 77 degree F ambient temperature with the panel pointed directly at the solar radiation. The standard radiation value is 1000W/m².



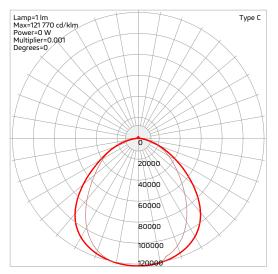
	Smart Solar Lighting	
DDO	DWAY 10\A/ 20\A/	

CATALOG	COMMENTS
PROJECT	
PREPARED BY	
DATE	



CATALOG	COMMENTS
PROJECT	
PREPARED BY	
DATE	

## IES / BEAM



**BROADWAY 10W** 

Lamp=1 lm Max=319 700 cd/klm Power=0 W	Type C
Multiplier=0.001 Degrees=0	
	0
	50000
	100000
	150000
	200000
	250000
	300000

**BROADWAY 20W** 

04 05



CATALOG	COMMENTS
PROJECT	
PREPARED BY	
DATE	

	8
S	SOLTECH
$\sim$	Smart Solar Lighting
BROA	<b>ADWAY</b> 10W 20W

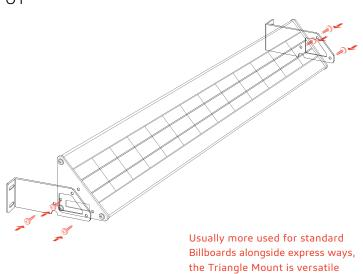
LONG ARM MOUNT

02

CATALOG	COMMENTS
PROJECT	
PREPARED BY	
DATE	

# INSTALLATION WALL MOUNT

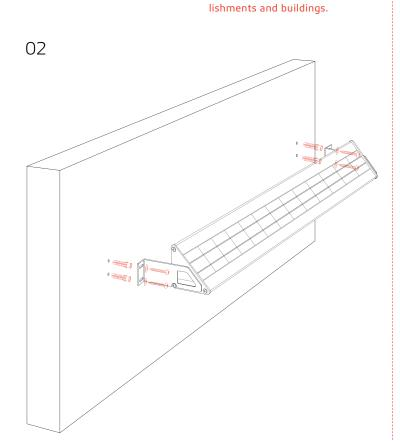
01

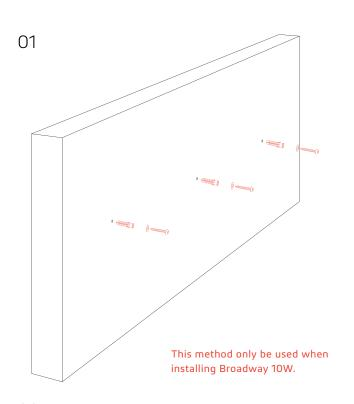


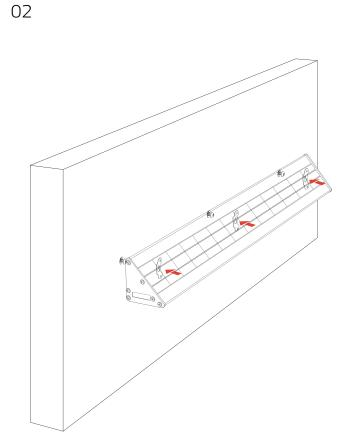
and can be installed in more

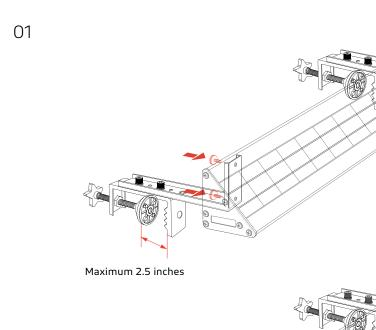
traditional signage, this can also

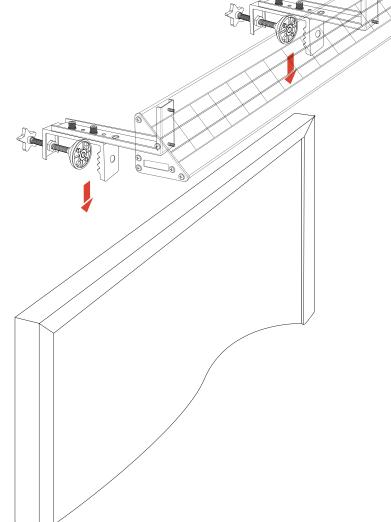
be used for commercial estab-











Broadway 10W needs two Long Arm Mounts. If you install Broadway 20W, you need three Long Arm Mounts.

Long Arm Mount accessories not included in standard packaging. Please advise your SOLTECH sales representative if needed.

For thinner billboards, the Long Arm mount uses a tighten-to-grip system that securely places the Broadway into place. Perfect for temporary signs that need illumination for a shorter period of time.

07

06



CATALOG	COMMENTS
PROJECT	
PREPARED BY	
DATE	

#### WARRANTY

BROADWAY products are covered by a 3 year limited warranty. SOLTECH urban light warrants to the original purchaser that this product is free from defects in materials and workmanship for the period of 3 years from date of purchase. To obtain warranty service please contact your local distributor or sales rep for further instruction.



1460 Park Avenue. Emeryville, CA 94608 USA

www.soltechlighting.com

SOLTECH LLC reserves the right to update all product data sheets at any time. Consult SOLTECH marketing specialists for publication updates at hello@soltechlighting.com

Copyright©2022-2023 SOLTECH LLC, All Rights Reserved.